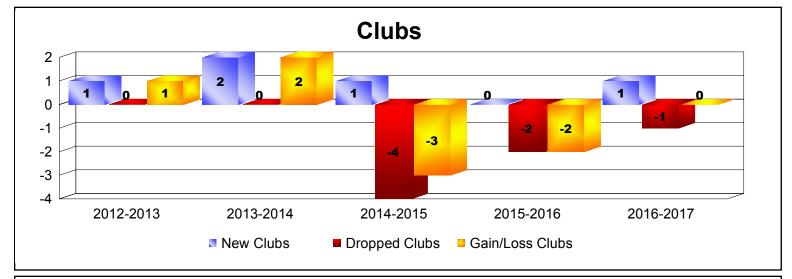
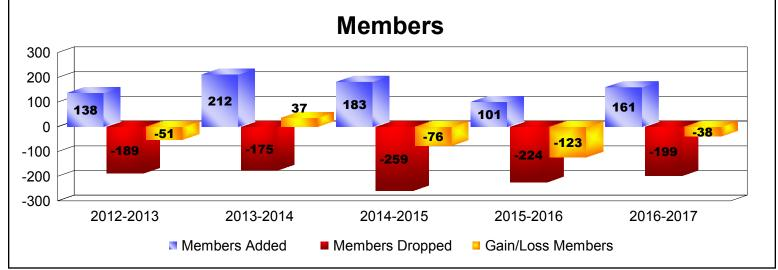
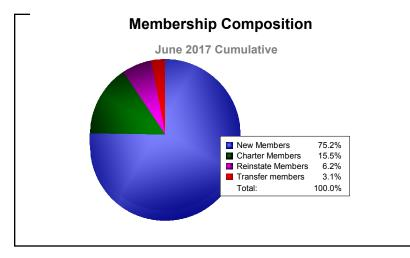
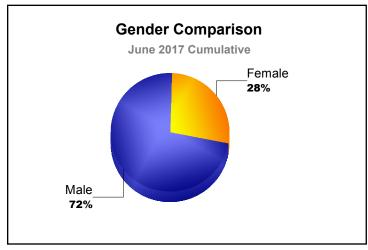
District 16 N As of June 2017 Cumulative

Year	New Clubs	Dropped Clubs	Gain/ Loss Clubs	New Members	Charter Members	Reinstate Members	Transfer Members	Total Member Added	Total Members Dropped	Gain/ Loss Members
2012-2013	1	0	1	103	26	6	3	138	-189	-51
2013-2014	2	0	2	138	47	21	6	212	-175	37
2014-2015	1	-4	-3	149	30	4	0	183	-259	-76
2015-2016	0	-2	-2	90	1	5	5	101	-224	-123
2016-2017	1	-1	0	121	25	10	5	161	-199	-38
Average	1	-1	0	120	26	9	4	159	-209	-50









MBR0065 Page 1 of 1 7/21/2017 12:51:36PM